


CLEAN FACE DIRECT VENT GAS FIREPLACE





QUALITY FIREPLACES FOR LIFE.



# ALPHA 36S

## Fronts

31-7/8"

31-7/8"



**Décor Design Screen Front** with Herringbone refractory and Diamond andirons

37-3/4"



**Rectangle Mission Screen Front** with Enamel panels and Circle andirons

37-3/4"



Arched Décor Design Screen Front with Enamel panels and Circle andirons

37-3/4"



Arched Mission Design Screen Front with Tradtional Brick refractory and Diamond andirons

### **Burn Video**



### **Refractory Options**





Traditional Brick

Enamel



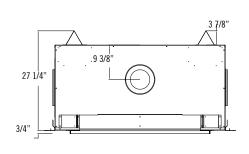
Herringbone Standard Black firebox

2

# **ALPHA 36S**

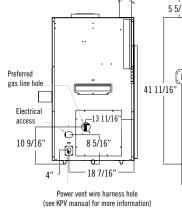
## **Specifications**

#### Alpha 36S



TOP

LEFT SIDE



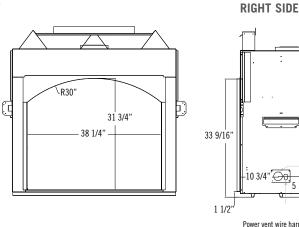
5 5/16' 32 1/16" 38-1/4" \_46 1/2" .48 3/4'

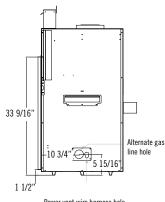
103-3/8'

CORNER

FRONT

47





Power vent wire harness hole (see KPV manual for more information)

#### **Clearances to Combustibles**

Model	Alpha 36S
Top of unit face to framing	5-5/16"
From appliance left & right stand-off brackets	0"
From appliance back stand-off brackets	0"
From appliance bottom stand-off	0"
From appliance front	36"
Top of unit face to ceiling	30-5/16"
Finishing edge to adjacent sidewall	6"
Mantel 9" deep from fireplace enclosure floor	47"
Base of the fireplace to top of the enclosure	80"

#### **Heat Management Options**

Model	Alpha 36S
Interior Heat Transfer Kit	Optional
Exterior Heat Transfer Kit	Optional

Model	Alpha 36S
Height	41-11/16"
Width	46-1/2"
Back Width	46-1/2"
Depth	23-3/8"
Weight	315 lbs
Viewing Area (Rectangle)	38-1/4 x 32-1/16
Viewing Area (Arched)	R30" 38-1/4 x 31-3/4
BTU/hr. NG High/Low	48,000 / 24,000
BTU/hr. LP High/Low	48,000 / 24,000
ENERGUIDE P.4 NG / LP	73.81% / 75.99%
Steady State NG / LP	74.36% / 76.38%
AFUE % NG / LP	69.77% / 71.34%
Valve System	IPI
Optional Refractory/Panels (Required)	Herringbone, Traditional Brick, Enamel
Ceramic Glass	Standard
Accent Light Kit	Standard
Fan Kit	Standard
Screen Front	Required
Horizontal Power Vent	Optional

Vent System Approval & Requirements

This fireplace is manufactured to accept 5"x 8" rigid and flexible pipe:

51-11/16" 26-5/8'

73-1/8"

- Simpson Dura-Vent<sup>™</sup> DV-PRO Pipe 5"x 8"
- Selkirk Metalbestos<sup>™</sup> Direct Chimney System 5"x 8"
- Ameri-Vent/American Metal<sup>™</sup> Direct Chimney System 5"x 8"
- Metal Fab<sup>™</sup> 5"x 8"
- ICC™ 5"x 8"
- Kozy Heat<sup>™</sup> Flexible #800 series Vent Kits 5"x 8"
- BDM<sup>™</sup> Direct Vent Chimney System 5"x 8"
- Olympia Venting Supply, Inc. Ventis Direct Vent 5"x 8"

IMPORTANT: Kozy Heat part #800-WPT or #800-WPT2, must be used on ALL Horizontal vent runs. The included Horizontal Vent Heat Shield must be installed when incorporating minimum horizontal venting. This applies to NG and LP minimum horizontal venting configurations.

Elbows: For each additional 90° elbow used after the first elbow, 3' must be subtracted from the maximum venting allowed. For each additional 45° elbow used after the first elbow, 11/2' must be subtracted from the maximum venting allowed.

Note: (2)  $45^{\circ}$  elbows = (1)  $90^{\circ}$  elbow.

#### Horizontal Terminations

**Minimum:** 18" min vertical rise + 90° elbow + 9" minimum + vent cap Maximum: 25" min vertical rise + 90° elbow + 25' maximum + vent cap

**Vertical Terminations** 

```
Minimum: 4' + vent cap
Maximum: 50' + vent cap
```

Each unit factory tested

Refer to the installation manuals for complete installation & venting requirements. See additional mantel clearance configurations in the installation manual.

Features, Options & Specifications are subject to change.

# ALPHA 36S

### **Specifications**

The Alpha 36S is a clean-face traditional looking fireplace, removing the conventional framed face offers an unobstructed view of the fire that provides the most realistic classic woodburning look available, and the benefit of enhanced radiant heat and efficiency. The Alpha 36S comes with the Komfort Kontrol remote. The Alpha 36S is available in an arched or rectangular opening and has multiple design options to customize your fireplace.

# **Remote Control**





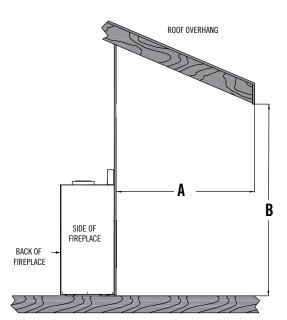
The Komfort Kontrol remote gives you the ability to bring comfort and green technology all together into your home. With the Komfort Kontrol remote, all you have to do is decide a comfortable set point temperature on your remote and when the room temperature gets closer to the point you desire, the Komfort Kontrol remote will turn the flames down accordingly! And with our zone heating, you can save energy and enjoy time in the room you use the most by just turning down the central heat, setting your Komfort Kontrol remote, and enjoy your time around the fireplace with friends, family, or just a good book! That way you'll get to have heat where and when you need it while saving energy and money with just a click of the Komfort Kontrol remote!

#### **Remote control features:**



## **Outdoor Covered Fireplace Install**

- Fireplace operation is approved from 40 degrees F to 110 degrees F
- All wiring connections shall be in accordance with outdoor requirements of NECA NFPA 70
- All clearances and requirements in your appliance manual must be adhered to



C FRONT OF FIREPLACE C

The overhang (A) must be a minimum of 1/2 or greater of the roofline elevation (B) above the base of the fireplace.

The width of the overhang to each side of the appliance (C) must be a minimum of 1/2 or greater of the roofline elevation (B) above the base of the fireplace.

**EXAMPLE:** If roofline (B) is 10 ft. above the base of the fireplace, the overhang (A) must be 5 ft. or greater. The width of the overhang to EACH side of the fireplace (C) must be 5 ft. or greater.

In order to continually provide the highest quality product available, features/options, specifications, & dimensions are subject to change. Flame appearance and characteristics may be affected by altitude, fuel type, venting configuration, and other factors. Refer to the unit installation manual for complete installation instructions. Installation must conform with local building codes. In some regions it may be possible that this appliance qualifies for an energy rebate. See your local dealer for details regarding promotions and qualifications.

Manufactured by Hussong Mfg. Co., Inc. 204 Industrial Park Road, Lakefield, MN 56150 Phone 1-800-253-4904 www.kozyheat.com 12-22





MADE IN

For complete information on the Kozy Heat product line, please contact us at:

FOR CALIFORNIA RESIDENTS ONLY A California Proposition 65 Warning

WARNING: This product can expose you to chemicals including Carbon Monoxide, that is an externally wented by-product of fuel combustion, which is [are] known to the State of California to cause birth defects or other reproductive harm. For more information, visit www.P65Warnings.ca.gov.