BELLINGHAM 52, 44 & 38

DIRECT VENT GAS FIREPLACE





QUALITY FIREPLACES FOR LIFE.



術田

1

Bellingham 44 birch log with black glass panels and an optional rectangle surround.

Lun X - Fa

North Martin

The ball

+ ++

N.W.

10111212

8765

12



Refractory & Log Options



Herringbone with Traditional Log



Black Glass with Traditional Log



Herringbone with Birch Log



Black Glass with Birch Log



Chicago Brick with Traditional Log



Chicago Brick with Birch Log



Ledgestone with Traditional Log



Ledgestone with Birch Log

Burn Videos



Bellingham 52



Bellingham 52 Birch Log







Bellingham 38

Logs



Traditional Log



Birch Log

Surrounds

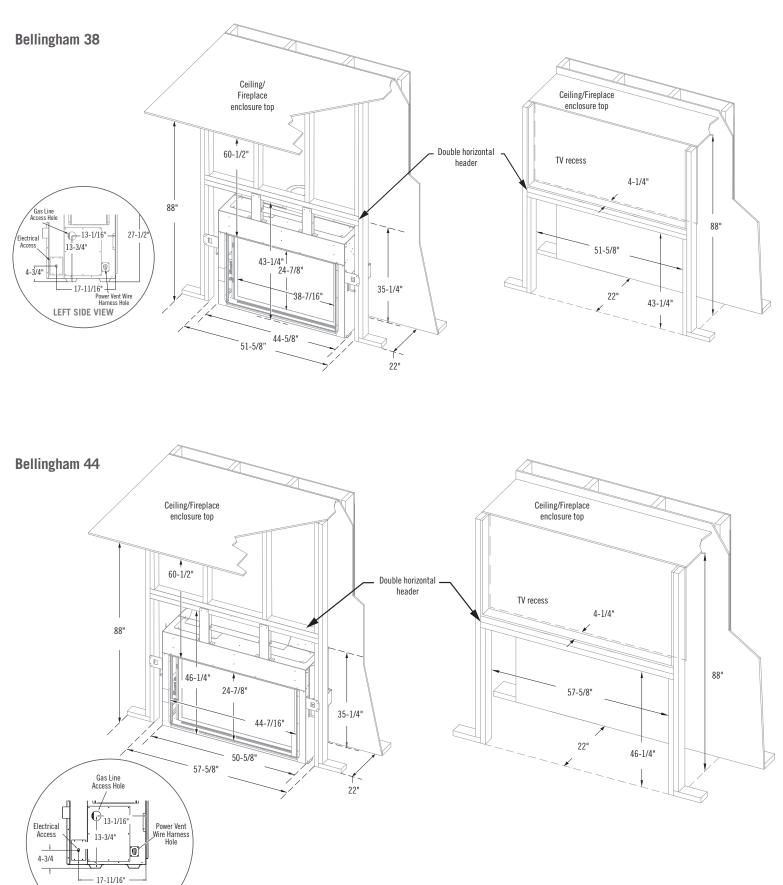


Rectangle Surround *For the Bellingham 44 & 38 models only.*

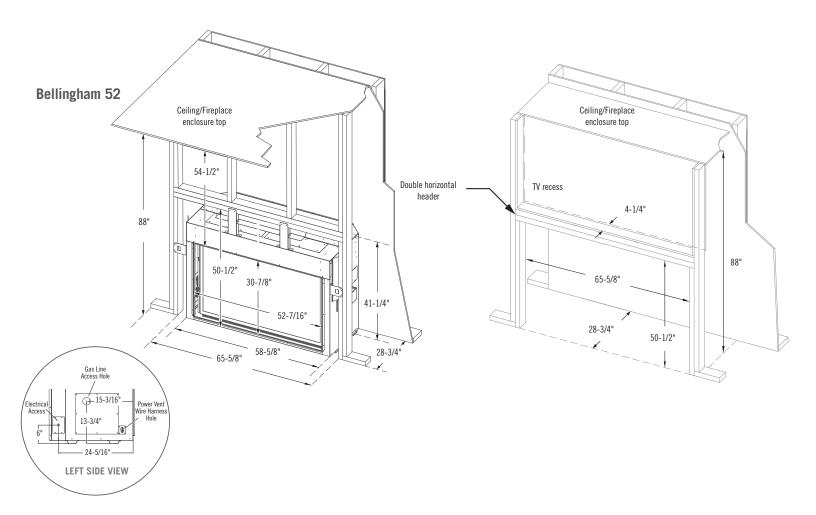


Safety Barrier Screen Only Comes standard on all Bellingham models.

Specifications

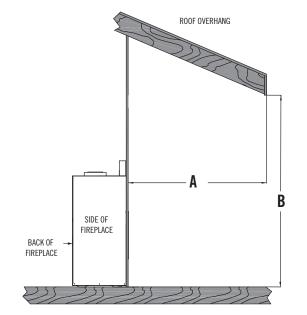


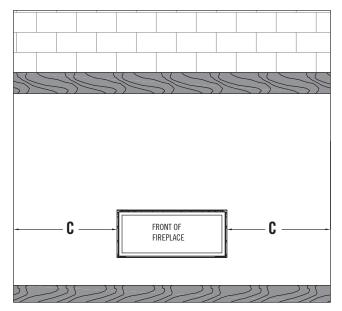
LEFT SIDE VIEW



Outdoor Covered Fireplace Install

- Fireplace operation is approved from 40 degrees F to 110 degrees F
- All wiring connections shall be in accordance with outdoor requirements of NECA NFPA 70
- All clearances and requirements in your appliance manual must be adhered to.





The overhang (A) must be a minimum of 1/2 or greater of the roofline elevation (B) above the base of the fireplace.

The width of the overhang to each side of the appliance (C) must be a minimum of 1/2 or greater of the roofline elevation (B) above the base of the fireplace.

EXAMPLE: If roofline (B) is 10 ft. above the base of the fireplace, the overhang (A) must be 5 ft. or greater. The width of the overhang to EACH side of the fireplace (C) must be 5 ft. or greater.

Specifications

Model	Bellingham 52	Bellingham 44	Bellingham 38	
Height	41-1/4"	35-1/4"	35-1/4"	
Width	58-5/8"	50-5/8"	44-5/8"	
Depth	26-9/16"	20"	20"	
Weight	510 lbs	330 lbs	302 lbs	
Viewing Area	52-7/16" x 30-7/8"	44-7/16" x 24-7/8"	38-7/16 x 24-7/8"	
BTU NG High/Low	59,500 / 18,500	49,500 / 18,500	43,500 / 17,000	
BTU LP High/Low	59,500 / 21,500	49,500 / 18,500	43,500 / 16,500	
ENERGUIDE P.4 NG / LP	65.20% / 65.80%	63.03% / 63.50%	67.43% / 66.65%	
Steady State NG / LP	67.58% / 66.58%	65.01% / 66.49%	69.48% / 69.79%	
AFUE % NG / LP	65.91% / 66.61%	63.87% / 64.43%	68.44% / 67.75%	
Valve System	IPI	IPI	IPI	
Split-Flow Burner	Standard	Standard	Standard	
Log Set Choices	Birch / Traditional Log Set			
Required Panels/Refractory	Black Glass, Chicago, Ledgestone, Herringbone			
Screen Front	Standard	Standard	Standard	
Ceramic Glass	Standard	Standard	Standard	
Top Accent Light Kit	Standard	Standard	Standard	
Ember Bed Light Kit	Standard	Standard	Standard	
Fan Kit	Standard	Standard	Standard	
Horizontal Power Vent	Optional	Optional	Optional	

Vent System Approval & Requirements

See install manuals for details.

Approved 5" x 8" venting with the ability to reduce down. Refer to the vent pipe manufactures' installation manual for more information.

Features, Options & Specifications are subject to change.

Clearances to Combustibles

Model	Bellingham 52	Bellingham 44	Bellingham 38
From appliance top, left & right, and back stand-off brackets	0"	0"	0"
From appliance corners	2"	2"	2"
From appliance front	36"	36"	36"
From finishing edge to adjacent sidewall	6"	6"	6"
Fireplace finishing edge to ¾" trim	8"	16"	12"
Mantel 6" deep from fireplace finishing edge	11-1/2"	19-1/2"	15-1/2"
Minimum rough opening height	50-1/2"	46-1/4"	43-1/4"
Minimum rough opening width	65-5/8"	57-5/8"	51-5/8"
Minimum rough opening depth	28-3/4"	22"	22"
Minimum height of fireplace enclosure	88"	88"	88"
Base of the fireplace to ceiling	88"	88"	88"
Fireplace finishing edge to ceiling	54-1/2"	60-1/2"	60-1/2"
Any venting to enclosure top for horizontal terminations	11"	16-1/4"	17-1/8"

Heat Management Options

Model	Bellingham 52	Bellingham 44	Bellingham 38
Komfort Zone Kit	Optional	Optional	Optional
Vented Cavity	Optional	Optional	Optional
Heat Transfer Kits	Optional	Optional	Optional

Each unit factory tested

Refer to the installation manuals for complete installation & venting requirements. See additional mantel clearance configurations in the installation manual.

In order to continually provide the highest quality product available, features/options, specifications, & dimensions are subject to change. Flame appearance and characteristics may be affected by altitude, fuel type, venting configuration, and other factors. Refer to the unit installation manual for complete installation instructions. Installation must conform with local building codes. In some regions it may be possible that this appliance qualifies for an energy rebate. See your local dealer for details regarding promotions and qualifications

Manufactured by Hussong Mfg. Co., Inc. 204 Industrial Park Road, Lakefield, MN 56150 Phone 1-800-253-4904 www.kozyheat.com 4-22





For complete information on the Kozy Heat product line, please contact us at:

FOR CALIFORNIA RESIDENTS ONLY ▲ California Proposition 65 Warning

WARNING: This product can expose you to chemicals including Carbon Monoxide, that is an externally vented by-product of fuel combustion, which is [are] known to the State of California to cause birth defects or other reproductive harm. For more information, visit www.P65Warnings.ca.gov.